WAREHOUSE GROWTH **ROAD MAP**

The ambition of any company is to grow but often it's difficult to know what targets you're actually chasing on the road to faster and more stable warehouse expansion.

This very simple indicative growth road map highlights the key factors in any developing business. Now that you've got your idea off the ground, start heading in the right direction with this map in hand...



RESOURCES

WHERE Dining Table

BUILDING LAYOUT

TYPICAL TOP 5

EXPENSES FOR WAREHOUSING



* KEEP COMMON PICKS STORED

performance based wages can be dangerous - beware

shop around - it's a competitive industry

consider how to structure employees taxes

Do it NOW!

Signage - 3mm alubond is cheap! Update google place listing Insurances - Building + Stock Materials handling equipment





WHAT CAN BE AUTOMATED?



IS YOUR SPACE ADAPTIVE?



WHAT % OF UTILITIES IS BUSINESS?

Home or Garage



- + FOCUS ON SHORT PATHS
- + GROUP PRODUCTS BY POPULARITY

44%

BETWEEN EYE AND KNEE LEVELS

- + RE-USE INITIAL SHELVING FOR HAND PICKING SKUS
- CONSIDER LINE-MARKING AND FOOT TRAFFIC CONTROL

Growth is GOOD!

Moving to a dedicated work space, away from your home will restore your work-life balance and increase productivity. Pay particular attention to what equipment can be adapted in your next growth phase if you're purchasing. Beware of legacy equipment which can't be extended onto.



The time spent by pickers walking to the products.

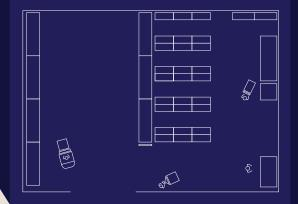
WALKIE STACKER

walkie stackers can be used for low to





Dedicated Shed 100m² to 300m²



+ DEVELOP DEDICATED STOCK RECEIPT + DESPATCH AREAS

- ADOPT OUALITY CONTROL MANAGEMENT
- + USE PALLET RACKING FOR ORGANISED + SELECTIVE STORAGE

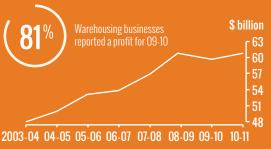


To designate or AUTOMATE?

Taking advantage of a growth industry requires strategic moves. Continuing to designate tasks to sub-ordinates will only last so long. Consider: What processes can be documented and automated?

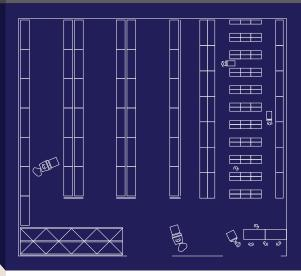
TRANSPORT AND STORAGE

in a dedicated facility. More and more you're relying on the quality of



Transport, postal and warehousing industry production (in volume terms) increased by 27% between 2003-04 and 2010-11

Dedicated Warehouse 300m² or more



+ CONSULT WITH AN EXPERT FOR LAYOUT DESIGNS TO OPTIMISE YOUR SPACE AND WORKFLOW.

1800 010 409 www.elbowroom.com.au



rent